(clindamycin hydrochloride capsules)

Antirobe® (clindamycin hydrochloride capsules) 8835571

Antirobe Aquadrops®

(clindamycin hydrochloride oral solution)

Caution: Federal law restricts this drug to use by or on the order of a licensed veterinarian.

DESCRIPTIO

ANTIROBE Capsules and ANTIROBE AQUADROPS oral solution contain clindamycin hydrochloride which is the hydrated salt of clindamycin. Clindamycin is a semisynthetic antibiotic produced by a 7(S)-chlorosubstitution of the 7(R)-hydroxyl group of a naturally produced antibiotic produced by *Streptomyces lincolnensis var. lincolnensis*.

ANTIROBE Capsules (For Use in Dogs Only):

25 mg Capsule, each yellow and white capsule contains clindamycin hydrochloride equivalent to 25 mg of clindamycin.

75 mg Capsule, each dark green and white capsule contains clindamycin hydrochloride equivalent to 75 mg of clindamycin.

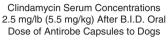
150 mg Capsule, each white capsule contains clindamycin hydrochloride equivalent to 150 mg of clindamycin.

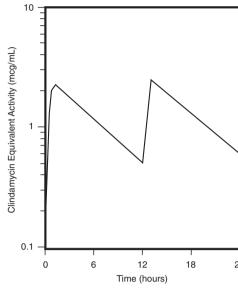
ANTIROBE AQUÁDROPS oral solution (For Use in Dogs and Cats) is a palatable formulation intended for oral administration. Each mL of ANTIROBE AQUADROPS oral solution contains clindamycin hydrochloride equivalent to 25 mg clindamycin; and ethyl alcohol, 8.64%.

CLINICAL PHARMACOLOGY

Absorption: Clindamycin hydrochloride is rapidly absorbed from the canine and feline gastrointestinal tract.

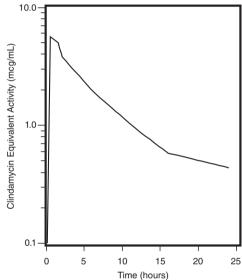
Dog Serum Levels: Serum levels at or above 0.5 μg/mL can be maintained by oral dosing at a rate of 2.5 mg/lb of clindamycin hydrochloride every 12 hours. This same study revealed that average peak serum concentrations of clindamycin occur 1 hour and 15 minutes after oral dosing. The elimination half-life for clindamycin in dog serum was approximately 5 hours. There was no bioactivity accumulation after a regimen of multiple oral doses in healthy dogs.





Cat Serum Levels: Serum levels at or above 0.5 µg/mL can be maintained by oral dosing at a rate of 5 mg/lb of clindamycin hydrochloride oral solution every 24 hours. The average peak serum concentration of clindamycin occurs approximately 1 hour after oral dosing. The elimination half-life of clindamycin in feline serum is approximately 7.5 hours. In healthy cats, minimal accumulation occurs after multiple oral doses of clindamycin hydrochloride, and steady-state should be achieved by the third dose.

Clindamycin Serum Concentrations 5 mg/lb (11 mg/kg) After Single Oral Dose of Antirobe Aquadrops to Cats



Metabolism and Excretion: Extensive studies of the metabolism and excretion of clindamycin hydrochloride administered orally in animals and humans have shown that unchanged drug and bioactive and bioinactive metabolites are excreted in urine and feces. Almost all of the bioactivity detected in serum after ANTIROBE product administration is due to the parent molecule (clindamycin). Urine bioactivity, however, reflects a mixture of clindamycin and active metabolites, especially N-demethyl clindamycin and clindamycin sulfoxide.

Site and Mode of Action: Clindamycin is an inhibitor of protein synthesis in the bacterial cell. The site of binding appears to be in the 50S sub-unit of the ribosome. Binding occurs to the soluble RNA fraction of certain ribosomes, thereby inhibiting the binding of amino acids to those ribosomes. Clindamycin differs from cell wall inhibitors in that it causes irreversible modification of the protein-synthesizing subcellular elements at the ribosomal level.

Microbiology: Clindamycin is a lincosaminide antimicrobial agent with activity against a wide variety of aerobic and anaerobic bacterial pathogens. Clindamycin is a bacteriostatic compound that inhibits bacterial protein synthesis by binding to the 50S ribosomal sub-unit. The minimum inhibitory concentrations (MICs) of Gram-positive and obligate anaerobic pathogens isolated from dogs and cats in the United States are presented in Table 1 and Table 2. Bacteria were isolated in 1998-1999. All MICs were performed in accordance with the Clinical and Laboratory Standards Institute (CLSI).

Table 1. Clindamycin MIC Values (µg/mL) from Diagnostic Laboratory Survey Data Evaluating Canine Pathogens in the U.S. during 1998-99

Organism	Number of				
	Isolates	MIC ₅₀	MIC ₈₅	MIC ₉₀	Range
Soft Tissue/Wound ²					
Staphylococcus					
aureus	17	0.5	0.5	≥4.0	0.25-≥4.0
Staphylococcus intermedius	28	0.25	0.5	≥4.0	0.125-≥4.0
Staphylococcus	20	0.20	0.0	≥4.0	0.120 24.0
spp.	18	0.5	0.5	≥4.0	0.25-≥4.0
Beta-hemolytic	40	0.5	0.5	. 4.0	0.05 . 4.0
streptococci Streptococcus	46	0.5	0.5	≥4.0	0.25-≥4.0
spp.	11	0.5	≥4.0	≥4.0	0.25-≥4.0
Osteomyelitis/Bone ³					
Staphylococcus					
aureus	20	0.5	0.5	0.5	0.5^{4}
Staphylococcus intermedius	15	0.5	>4.0	>4.0	0.25-≥4.0
Staphylococcus	15	0.5	≥4.0	≥4.0	0.25- <u>2</u> 4.0
spp.	18	0.5	≥4.0	≥4.0	0.25-≥4.0
Beta-hemolytic					
streptococci	21	0.5	2.0	2.0	0.25-≥4.0
Streptococcus spp.	21	≥4.0	≥4.0	≥4.0	0.25-≥4.0
Dermal/Skin ⁵					
Staphylococcus					
aureus	25	0.5	≥4.0	≥4.0	0.25-≥4.0
Staphylococcus	40	0.5	>4.0	>4.0	0.105 \4.0
intermedius Staphylococcus	48	0.5	≥4.0	≥4.0	0.125-≥4.0
spp.	32	0.5	≥4.0	≥4.0	0.25-≥4.0
Beta-hemolytic					
streptococci	17	0.5	0.5	0.5	0.25-0.5

The correlation between the *in vitro* susceptibility data and clinical response has not been determined.

² Soft Tissue/Wound: includes samples labeled wound, abscess, aspirate, exudates, draining tract, lesion, and mass

Osteomyelitis/Bone: includes samples labeled bone, fracture, joint, tendon
 No range, all isolates yielded the same value

 $^{\rm 5}$ Dermal/Skin: includes samples labeled skin, skin swab, biopsy, incision, lip

Table 2. Clindamycin MIC Values (µg/mL) from Diagnostic Laboratory Survey Data Evaluating Feline Pathogens from Wound and Abscess Samples in the U.S. during 1998

Organism	Number of Isolates	MIC ₅₀	MIC ₉₀	Range
Bacteroides/ Prevotella	30	0.06	4.0	≤0.015-4.0
Fusobacterium spp.	17	0.25	0.25	≤0.015-0.5
Peptostreptococcus spp.	18	0.13	0.5	≤0.015-8.0
Porphyromonas spp.	13	0.06	0.25	≤0.015-8.0

¹ The correlation between the *in vitro* susceptibility data and clinical response has not been determined.

INDICATIONS

ANTIROBE (brand of clindamycin hydrochloride) Capsules (for use in dogs only) and AQUADROPS oral solution (for use in dogs and cats) are indicated for the treatment of infections caused by susceptible strains of the designated microorganisms in the specific conditions listed below:

Dogs: Skin infections (wounds and abscesses) due to coagulase positive staphylococci (Staphylococcus aureus or Staphylococcus intermedius).

Deep wounds and abscesses due to Bacteroides fragilis, Prevotella melaninogenicus, Fusobacterium necrophorum and Clostridium perfringens.

Dental infections due to Staphylococcus aureus, Bacteroides fragilis, Prevotella melaninogenicus, Fusobacterium necrophorum and Clostridium perfringens. Osteomyelitis due to Staphylococcus aureus, Bacteroides fragilis, Prevotella melaninogenicus, Fusobacterium necrophorum and Clostridium perfringens.

Cats: Skin infections (wounds and abscesses) due to Staphylococcus aureus, Staphylococcus intermedius, Streptococcus spp.

Deep wounds and abscesses due to Clostridium perfringens and Bacteroides fragilis.

Dental infections due to Staphylococcus aureus, Staphylococcus intermedius, Streptococcus spp., Clostridium perfringens and Bacteroides fragilis.

CONTRAINDICATIONS

ANTIROBE Capsules and ANTIROBE AQUADROPS oral solution are contraindicated in animals with a history of hypersensitivity to preparations containing clindamycin or lincomycin. Because of potential adverse gastrointestinal effects, do not administer to rabbits, hamsters, guinea pigs, horses, chinchillas or ruminating animals.

WARNINGS

Keep out of reach of children. Not for human use.

PRECAUTIONS

During prolonged therapy of one month or greater, periodic liver and kidney function tests and blood counts should be performed.

The use of ANTIROBE occasionally results in overgrowth of non-susceptible organisms such as clostridia and yeasts. Therefore, the administration of ANTIROBE should be avoided in those species sensitive to the gastrointestinal effects of clindamycin (see CONTRAINDICATIONS). Should superinfections occur, appropriate measures should be taken as indicated by

Patients with very severe renal disease and/or very severe hepatic disease accompanied by severe metabolic aberrations should be dosed with caution, and serum clindamycin levels monitored during high-dose therapy.

Clindamycin hydrochloride has been shown to have neuromuscular blocking properties that may enhance the action of other neuromuscular blocking agents. Therefore, ANTIROBE should be used with caution in animals receiving such agents.

Safety in gestating bitches and queens or breeding male dogs and cats has not been established.

ADVERSE REACTIONS

Side effects occasionally observed in either clinical trials or during clinical use were vomiting and diarrhea.

To report a suspected adverse reaction call 1-888-963-8471.

DOSAGE AND ADMINISTRATION

Dogs:

Infected Wounds, Abscesses, and Dental Infections

Oral: 2.5-15.0 mg/lb body weight every 12 hours.

Duration: Treatment with ANTIROBE products may be continued up to a maximum of 28 days if clinical judgment indicates. Treatment of acute infections should not be continued for more than three or four days if no response to therapy is seen.

Dosage Schedule:

Capsules

ANTIROBE 25 mg, administer 1-6 capsules every 12 hours for each 10 pounds of body weight.

ANTIROBE 75 mg, administer 1-6 capsules every 12 hours for each 30 pounds of body weight. ANTIROBE 150 mg, administer 1-6 capsules every 12 hours for each 60 pounds of body weight.

Oral Solution

ANTIROBE AQUADROPS, administer 1-6 mL/10 lbs body weight every 12 hours.

Dogs:

Oral: 5.0-15.0 mg/lb body weight every 12 hours.

Duration: Treatment with ANTIROBE is recommended for a minimum of 28 days. Treatment should not be continued for longer than 28 days if no response to therapy is seen.

Dosage Schedule:

ANTIROBE 25 mg, administer 2-6 capsules every 12 hours for each 10 pounds of body weight.

ANTIROBE 75 mg, administer 2-6 capsules every 12 hours for each 30 pounds of body weight.

ANTIROBE 150 mg, administer 2-6 capsules every 12 hours for each 60 pounds of body weight.

ANTIROBE AQUADROPS, administer 2-6 mL/10 lbs body weight every 12 hours.

Cats: Infected Wounds, Abscesses, and Dental Infections

5.0 - 15.0 mg/lb body weight once every 24 hours depending on the severity of the condition.

Duration: Treatment with ANTIROBE AQUADROPS oral solution may be continued up to a maximum of 14 days if clinical judgment indicates. Treatment of acute infections should not be continued for more than three to four days if no clinical response to therapy is seen.

Dosage Schedule:

ANTIROBE AQUADROPS, to provide 5.0 mg/lb, administer 1 mL/5 lbs body weight once every 24 hours; to provide 15.0 mg/lb, administer 3 mL/5 lbs body weight once every 24 hours.

ANIMAL SAFETY SUMMARY

Rat and Dog Data: One year oral toxicity studies in rats and dogs at doses of 30, 100 and 300 mg/kg/day (13.6, 45.5 and 136.4 mg/lb/day) have shown clindamycin hydrochloride capsules to be well tolerated. Differences did not occur in the parameters evaluated to assess toxicity when comparing groups of treated animals with contemporary controls. Rats administered clindamycin hydrochloride at 600 mg/kg/day (272.7 mg/lb/day) for six months tolerated the drug well; however, dogs orally dosed at 600 mg/kg/day (272.7 mg/lb/day) vomited, had anorexia, and subsequently lost weight. At necropsy these dogs had erosive gastritis and focal areas of necrosis of the mucosa of the gallbladder. Safety in gestating bitches or breeding males has not been established.

Cat Data: The recommended daily the rapeutic dose range for clindamycin hydrochloride (ANTIROBE AQUADROPS or al solution) is 11 to 33 mg/kg/day (5 to 15 mg/lb/day) depending on the severity of the condition. Clindamycin hydrochloride (ANTIROBE AQUADROPS oral solution) was tolerated with little evidence of toxicity in domestic shorthair cats when administered orally at 10X the minimum recommended therapeutic daily dose (11 mg/kg; 5 mg/lb) for 15 days, and at doses up to 5X the minimum recommended therapeutic dose for 42 days. Gastrointestinal tract upset (soft feces to diarrhea) occurred in control and treated cats with emesis occurring at doses 3X or greater than the minimum recommended therapeutic dose (11 mg/kg/day; 5 mg/lb/day). Lymphocytic inflammation of the gallbladder was noted in a greater number of treated cats at the 110 mg/kg/day (50 mg/lb/day) dose level than for control cats. No other effects were noted. Safety in gestating queens or breeding male cats has not been established

STORAGE

Store at controlled room temperature 20° to 25°C (68° to 77°F).

HOW SUPPLIED

ANTIROBE Capsules are available as: %25 mg - bottles of 60

75 mg - bottles of 200

150 mg - bottles of 100

Approved by FDA under NADA # 120-161

ANTIROBE AQUADROPS oral solution is available as 20 mL filled in 30 mL bottles (25 mg/mL) supplied in packers containing 12 cartoned bottles with direction labels and calibrated dosing droppers.

Approved by FDA under NADA # 135-940

To report suspected adverse events, for technical assistance or to obtain a copy of the Safety Data Sheet (SDS), contact Zoetis Inc. at 1-888-963-8471 or www.zoetis.com. For additional information about adverse drug experience reporting for animal drugs, contact FDA at 1-888-FDA-VETS or online at http://www.fda.gov/reportanimalae

ANTIROBE AQUADROPS

zoetis

Distributed by: Zoetis Inc. Kalamazoo, MI 49007

ANTIROBE Capsules

zoetis

Manufactured by: Fareva Amboise, France

Distributed by: Zoetis Inc., Kalamazoo, MI 49007

Product of China

Revised: September 2022